


USA FOODSERVICE DIVISION

TC-30DZW-L-SG-C-027-H04K

30" Dual Zone Wine Column

Project Name	Location	Item #	Quantity	Model #	AIA#	SIS #

FEATURES



- Black door, top grill, and toe kick; Galvanized sides and back with a stainless steel interior.
- Solid stainless steel door with 120° stay open feature and ergonomically designed, robust, tubular handle.
- · Easy access lift up top grill.
- TruLumina 14 color LED Lighting.
- · Low-E, double pane, UV tinted glass.
- Intuitive True Precision® Control and readout provides digital accuracy and easy operation.
- 2 independent zones with dual evaporators that can be adjusted from 40°F (4.4°C) to 65°F (18.3°C).
- Full extension wine racks with unfinished cherry fronts that cradle your wine and prevent vibration.
- Display shelf that proudly displays your collection along with additional storage behind display.
- Door lock standard.

ROUGH-IN DATA

Specifications subject to change without notice. Chart dimensions rounded up to the nearest 1/8" (millimeters rounded up to next whole number).

		Shelves	Capacity Wine Bottles	Cabinet Dimensions (inches) (mm)		115V/60/1 Voltage		Cord Length‡ (total ft.)	Crated Weight		
Model	Doors			W	D†	H*	HP	Amps	NEMA	(total m)	(lbs.) (kg)
TC-30DZW-L-SG-C-027-H04K	1	15	150	30	28	84	n/a	0.9	5-15P	10	555
				762	709	2132				3.05	252

† Depth does not include 1½" (12 mm) for door handles. *Height does not include ¼" (7 mm) for leg levelers.

‡ Cord length listed represents usable cord length.

INNOVATION CUL us a natural refrigerant.	APPROVALS	AVAILABLE AT
6/24		



Unit completely pre-wired at factory and ready for final connection to a 115/60/1 phase, 15 amp dedicated outlet. Cord and plug set included.

TC-30DZW-L-SG-C-027-H04K

30" Dual Zone Wine Column

ADDITIONAL FEATURES

Refrigeration System

- Trues Dual Zone Wine unit is built with durability, stability and style in mind. Built with an energy efficient refrigeration system that provides the user with colder/fresher product temperatures and lower utility costs.
- Beautifully preserves, protects and shows off up to 150 of your favorite bottles.
- Environmentally friendly R600a hydrocarbon refrigerant that improves performance and efficiency while ensuring guiet operation.
- 2 independent zones with dual evaporators that can be adjusted from 40°F (4.4°C) to 65°F (18.3°C).
- Front intake and Front discharge with the ability to be built in and/ or banked with another unit.
- · Top mounted condensing unit with easy lift grill.

Cabinet Construction

- Industry exclusive, 300-series stainless steel interior and exterior.
- Insulation entire cabinet structure is foamed-in-place using a high density, polyurethane insulation that has zero ozone depletion potential (ODP) and zero global warming potential (GWP).

- Black door, top grill, and toe kick; Galvanized sides and back with a stainless steel interior.
- Frame rail fitted with 2 leg levelers in the front and 4 recessed castors.

Doors

- "Low-E", double pane, UV tinted glass assembly.
- · Door lock standard.
- Beautifully crafted solid stainless steel door with 120° stay-open feature and ergonomically designed, robust, tubular handle.
- Magnetic door gasket of one piece construction, removable without tools for ease of cleaning.

Shelving

- Fifteen (15) full extension, soft close wine racks including display shelf. (150 bottle capacity). Not adjustable but removable.
- · Unfinished cherry wood fronts.
- Shelf support pilasters made of same material as cabinet interior.

 Patented TruLumina LED lighting gently illuminates your product and allows you to choose from 14 different color options with the push of a button.

Model Features

- Intuitive True Precision® Electronic control and display provides digital accuracy and easy operation.
- Evaporator is epoxy coated to eliminate the potential of corrosion.
- Listed under NSF/ANSI Standard 7 for the storage and/or display of packaged or bottled product.

Electrical

• Unit completely pre-wired at factory and ready for final connection to a 115/60/1 phase, 15 amp dedicated outlet. Cord and plug set included.

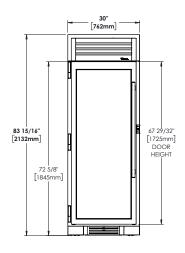
Optional Features/Accessories

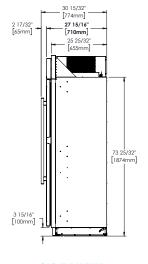
(upcharge and lead times may apply)

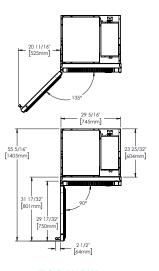
- ☐ Multiple custom hardware and cabinet color options available.
- ☐ Joining Kit.
- ☐ Side panel(s)-For standalone installations.
- ☐ Full size anti-condensation pad.

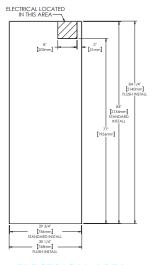
PLAN VIEWS

Plan View Notes: Dimensions in brackets are in millimeters. • Height does not include 1/2" (7 mm) for leg levelers. • † Depth does not include 1/2" (12 mm) for door handles.









SIDE VIEW

TOP VIEW

ELECTRICAL AREA